lukas nordström master thesis

DESIGN OF TIMBER STRUCTURES IN A PARAMETRIC ENVIRONMENT

12.273799 E 63.042831 N - STRUCTURAL AND CONTEXTUAL WOODEN DESIGN

Chalmers University of Technology

DESIGN OF TIMBER STRUCTURES IN A PARAMETRIC ENVIRONMENT


STRUCTURAL ENGINEERING THESIS

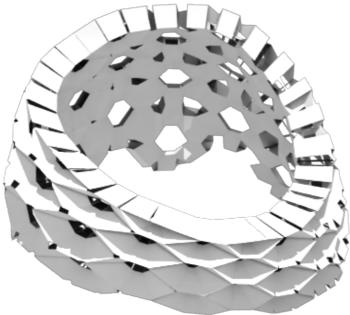
Exhibitor at Virserum's Art exhibition "Architecture of Necessity" Invited lecturer at Wood Building Summit in Skellefteå, Sweden Helgo Zellerwall scholarship

As awareness of the environmental and architectural benefits of building with wood increases, it becomes desirable for use in more complex projects, where demands on high performance require greater design flexibility. This requirement can be met by more closely integrating design and production in new work flows, which are made possible by recently accelerating developments of physical and digital design and production tools. We see a shift from mass production to mass customization, where digital information enables machines to tailor each individual part of a structure with no loss in efficiency.


The aim of this project is to investigate how a new parametric work flow could influence the design process of timber connections. Rather than using today's relatively linear and interrupted sequence, we will look at the possibilities created by working in a single digital environment for design, analysis and production. Our objective is to link this parametric platform into existing production possibilities.


2















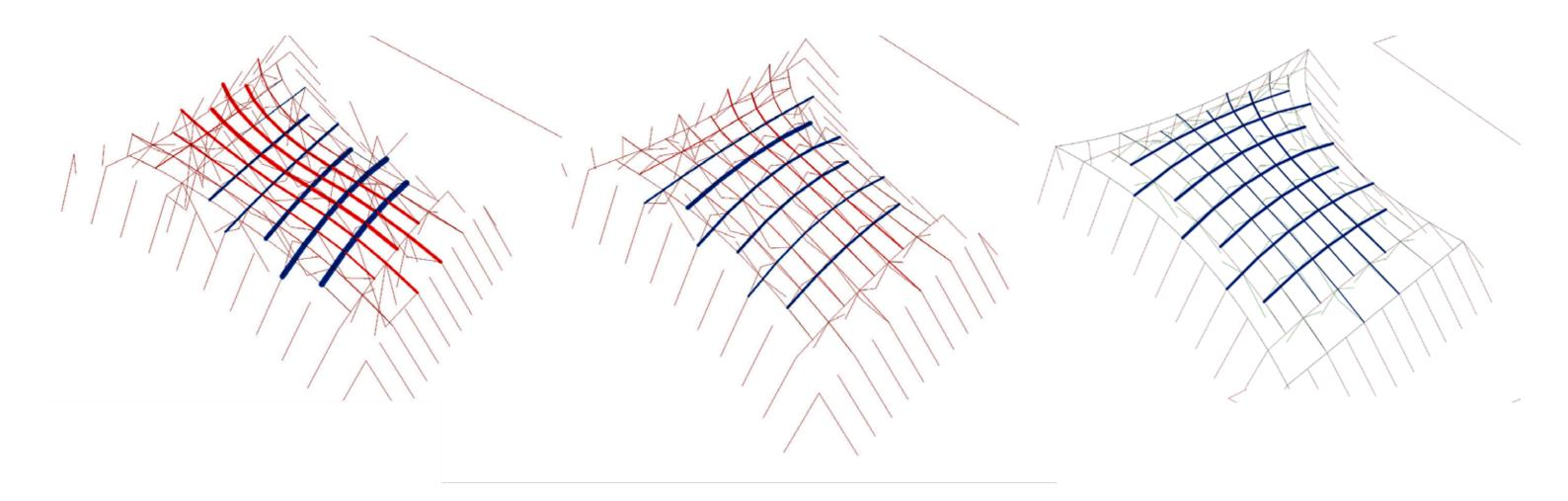


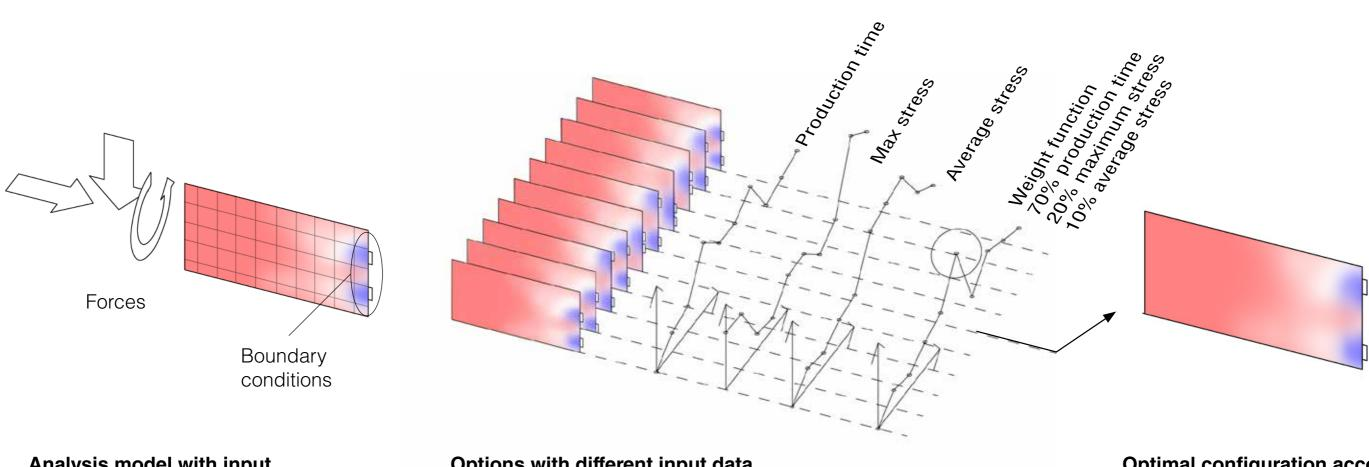




lukas nordström

lukasn@student.chalmers.se





Analysis model with input parameters

Options with different input data

Optimal configuration according to weight function

12.273799 E 63.042831 N

- Structural and contextual wooden design in a parametric environment

ARCHITECTURAL THESIS

This master thesis is aiming to show an example of what architecture with vernacular references executed with high tech design and production methods could be. The context in this case is chosen to Sylarna and Jämtland with characteristic seasons, here cold and windy winters changes into flourish summers with almost no darkness.

Jury comments

John Ross, Foster + Partners, "Impressed by the project, the dedication and the analytical approach to the project especially (...) Beautiful structures informed by natural resources and state of the art qualities"

Daniel Norell, Senior lecturer Chalmers former Zaha Hadid Architects, "Very strong project, integrated way of analysis and design (...) Competition winning qualities and strong academia concept"

Mika Määttä, artistic Professor Chalmers, "Very good analytic and design work, prefect outcome, (...) Dynamic collaborator."



MHA5

A NEW MOUNTAIN STATION AT SYLARNA FOR THE SWEDISH TOURIST ASSOCIATION







Todays station has a lot of problems with drifting snow

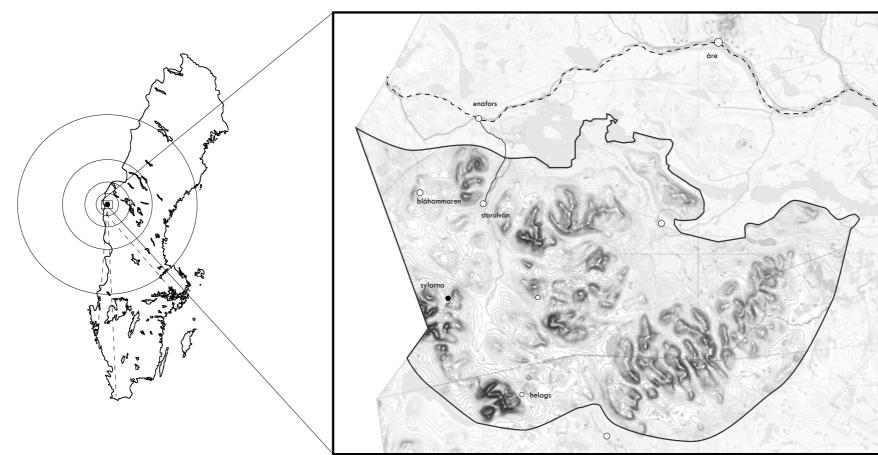
The Swedish tourist association has a long tradition of hosting hikers in the Swedish mountains. A mountain station is a place for hikers to rest for the night eat dinner and have a sauna after a long day outside. Sylstationen was the first station to be build in 1897. Many new stations has been build along with the growing interest for Swedish nature. Today's station is not modern in terms of energy usage and changing needs for hiker. Severe snow problems makes the entrées unusable during winter season.

WHERE?

lukas nordström

JÄMTLAND - SWEDEN'S MOST ACCESSIBLE WILDLIFE NATURE

First mountain station at Sylarna 1897




HOMŠ

LEARN FROM BUILDING TRADITIONS TAKE ADVANTAGE OF NEW DISIGN AND PRODUCTION TECHNOLOGY



LEARNING FROM LOCAL BUILDING TRADITIONS



TAKE ADVANTAGE OF NEW DESIGN AND PRODUCTION METHODS

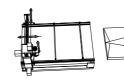




BUILDING ORGANISATION - A CLUSTER INSTEAD OF ONE VOLUME

BUILDING ADOPTION TO CLIMATE - A BUILDING LIKE A CHAMELEON



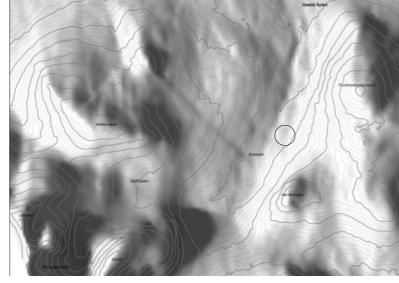


BUILDING STRUCTURE A FOLDED PLATE STRUCTURE BUILDING PRODUCTION - FILE TO FACTORY PRODUCTION

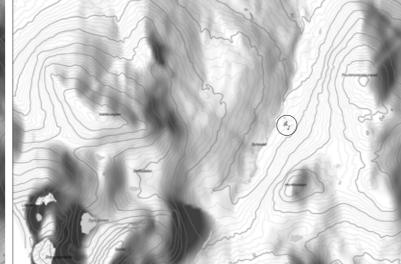
CONTEXT

Sylarna rises above the Jämtland mountains like a crown with its jagged peaks . The station is located a day's journey on foot or on skis from the nearest road . It's a special feeling to approach the site from the open Jämtlänska landscape to finally be surrounded by Sylmassivets tops have arrived at the station. The trip from Storulvån creates a journey from a horizontal to vertical , where one finds himself incredibly small in the ratio of the mountains and the expanse enormous size. The large scale and the distinct seasons is something that is special to Sylarna .

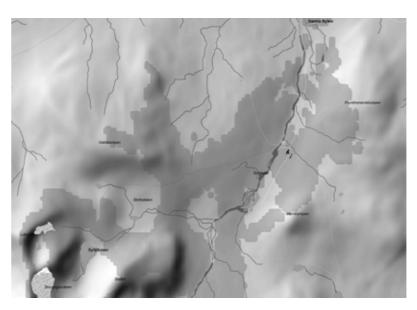
The station is located well within Sylarnamassivet . High peaks surrounding the building as you look early in the trek from Storulvån which is the most common host route for visitors. The placement on the shelf provides a clear target for fjällvndraren and risks while not becoming over snowing if the building is well thought out . Location is also good from a route standpoint and ski touring and more of sylmassivets peaks are within easy reach.



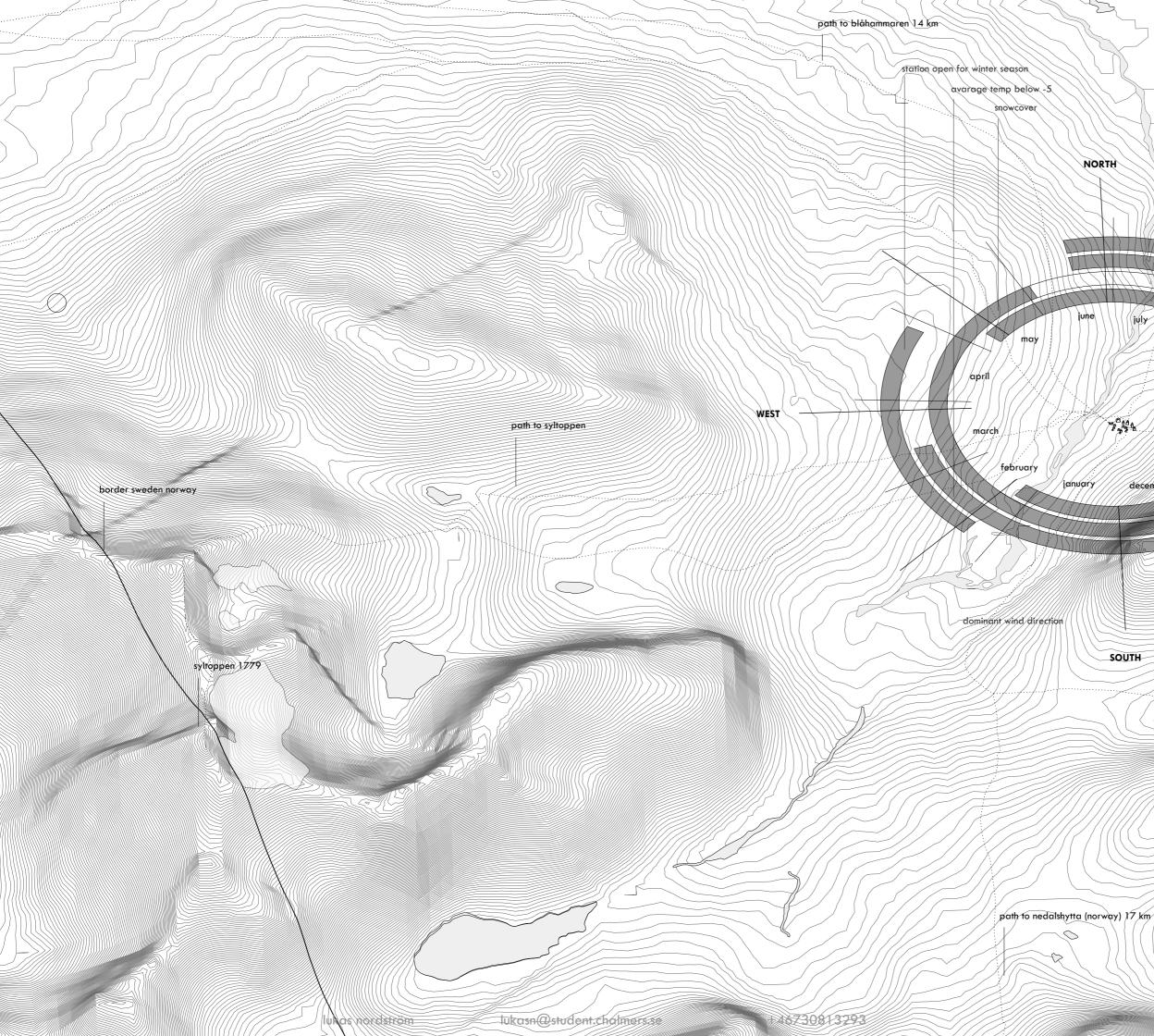
SUNHOURS april 15 16-24



SUNHOURS august 1 15 16-24




SIGHT from the station



 \square path to storulvån 16 km more than 17 sun hours tess than 7 sun hours avarage temp above 10 station open for summer season ivly /august septembe EAST øctober november december 0 path to helags 18 km SOUTH XX



1:10 000 model over the local context




1:10 000 model over the local context

a sector of

BUILDING FAMILY

How do you build 1400m2 in a sensitive and beautful landscape without loosing the character of it?

Instead of one solid volume the program is divided into several building volumes. Each unit has a specific function. The organisation is influenced by a traditional Sami camp.






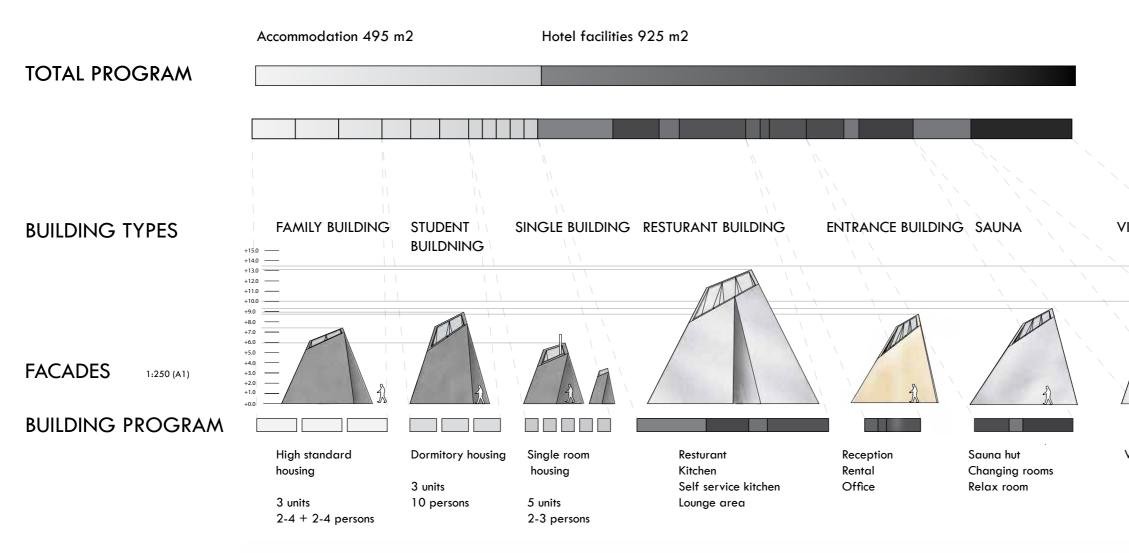
program model study - dividing 1400m²

A Sami settlement



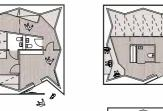


Total program 1420 m2

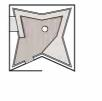


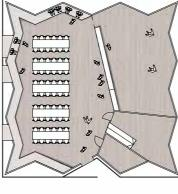
PLANS

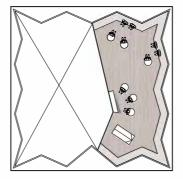
1:250 (A1)



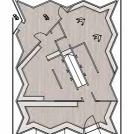














lukas nordström

lukasn@student.chalmers.se

+46730813293

VISITOR CENTER

STAFF BUILDING




Visitor center

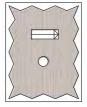


Staff facilities



Þ





ORDERING VOLUMES

The ordering of the volumes is based of the parameters in the environment such as sun, wind, and snow accumulation.

On the site the dominant wind direction is from the south.

Each local cluster creates a arc shape towards south, this in order to create a semi private space in between, get maximum sunlight without blcking the neighbouring build-

ings with accumulated snow on the leeward side of the building.

The biggest buildings which will accumulate the most snow are placed in the furthest back from the wind direction.

Paths from the housing volumes are following the lee side of the building towards the main building.

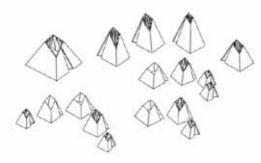




active units winter




Amount of turists winter season

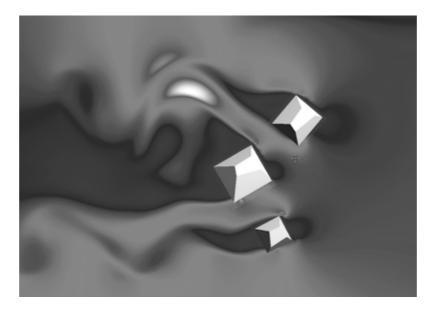



active units summer







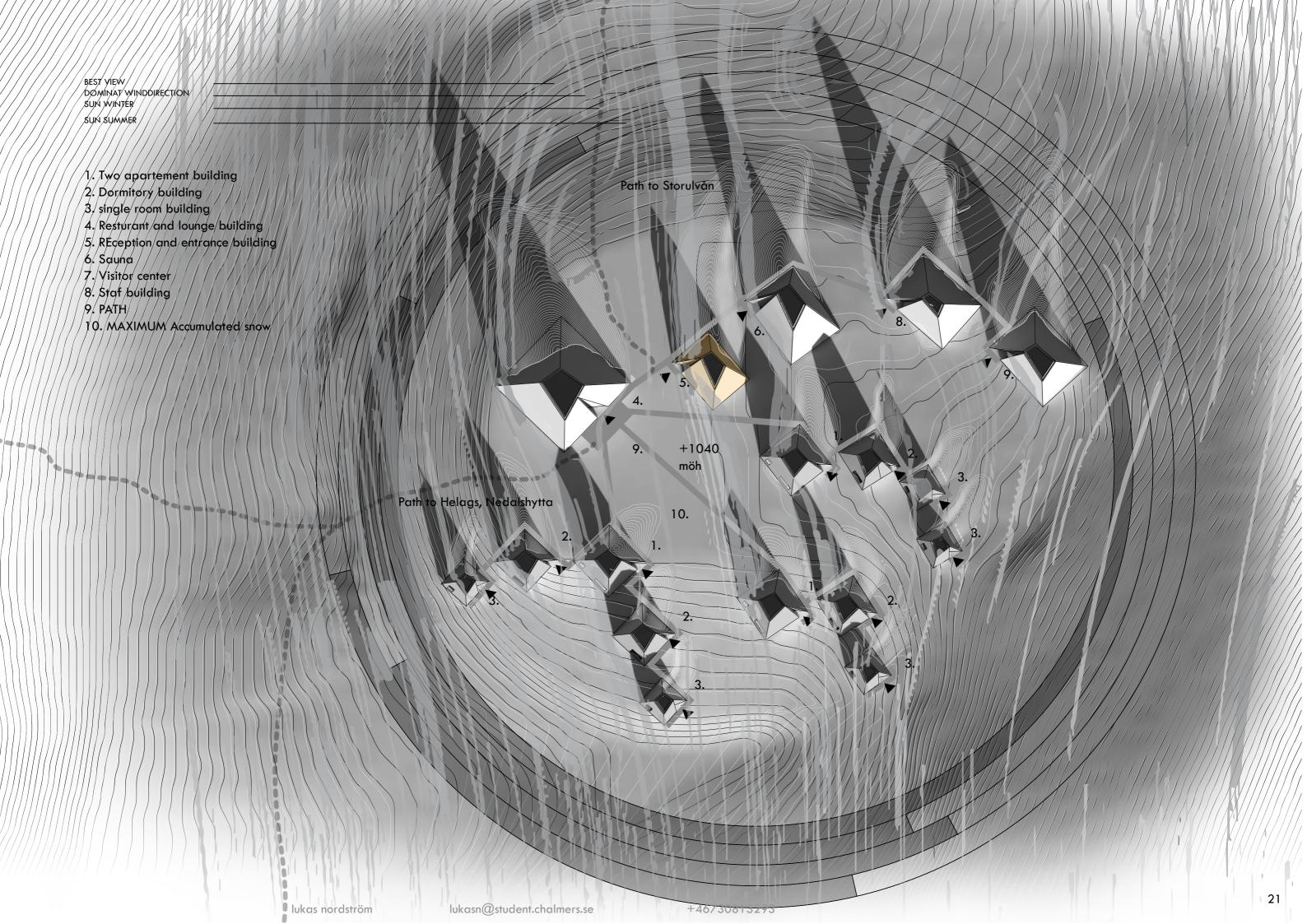




lukas nordström

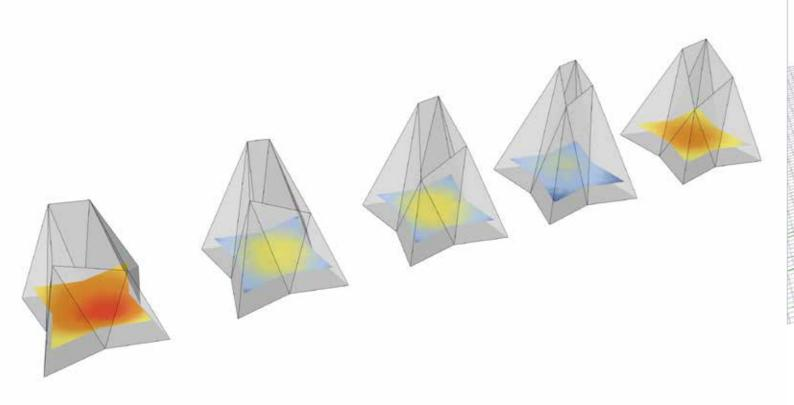
lukasn@student.chalmers.se

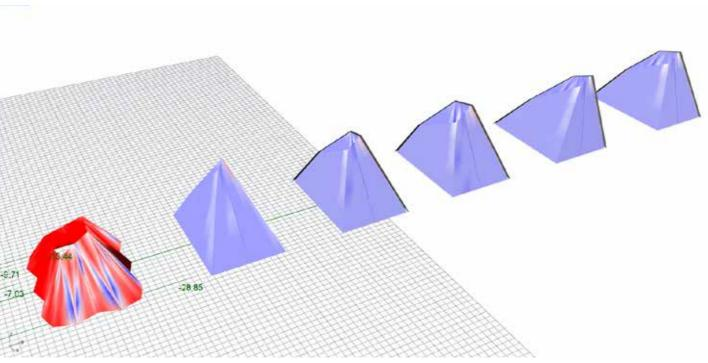




BUILDING IN DETAIL

The build up of the volume is similar to a winter clothing made of multiple layers. Each layer has it's specific function. The structure is of a folded late type using the plate-stability of a CLT (cross laminated timber) board to stiffen the sides from buckling. The panels are connected without any nail in order to be able to dismount the structure like an old timber build and mount it somewhere else. Natural light in the building is provided by a large opening in the top. The opening is towards the south in order to gain maximal light and heat. The angle of the roof creates an extra airspeed which minimizes the snow accumulation on the roof. The steel mesh capture snow in the winter time providing an extra insulation layer when most needed. The ventilation system in the building is completely based on natural ventilation. The air intake is controlled by an opening in the facade and sucked down by the under pressure in the building. The outlet is trough the chimney. The whole building is a answer to the environment it is placed in.







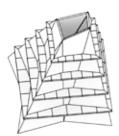
lukas nordström

lukasn@student.chalmers.se



BUILDING LAYERS

STRUCTURAL LAYER 3 layer CLT 100mm



INSULATION LAYER WOODWOOL 200-500mm workable material that easly is cut by a knife



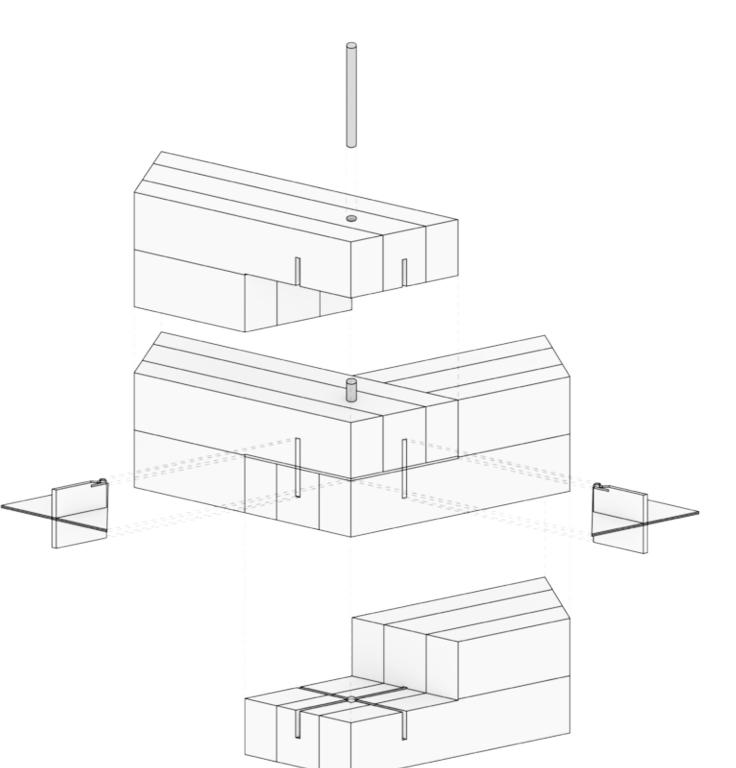
SUPPORT LAYER Roofing battens in steel and plywood as air gap layer



WIND AND MOISTURE LAYER

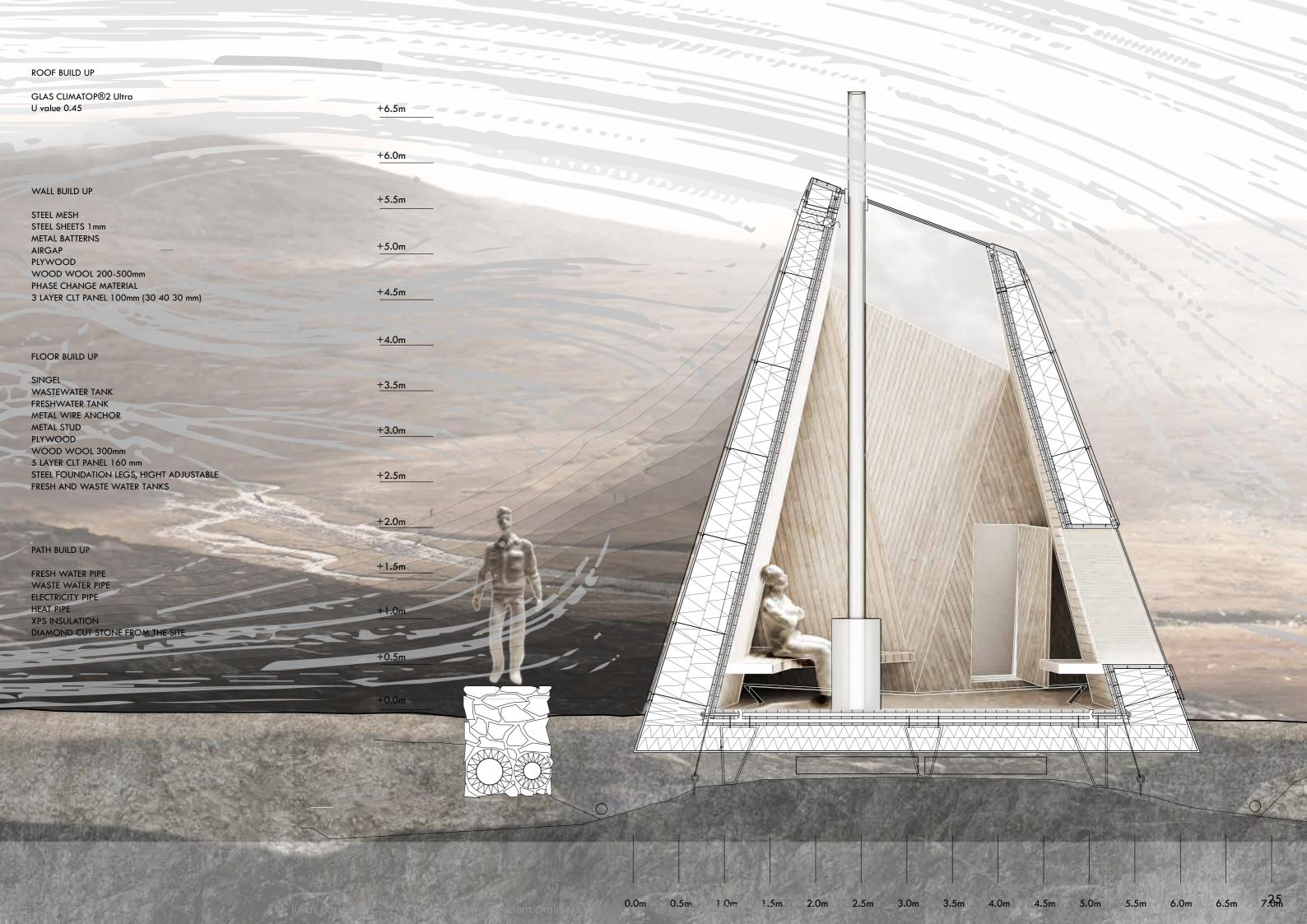
Steel sheets vertical mounted





CONNECTION DETAIL OF CLT PANELS

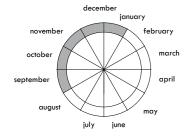
The detail is influenced by traditional timber houses mounted without any nails. Steel wedges are inserted to lock the CLT panels in place. This gives the possibility to easy dismount and reuse the structure.



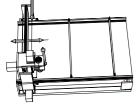
PROJECT LIFE CYCLE

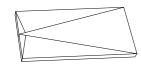
The climate on site has characteristic seasons and it is something that the life cycle of the building has to adopt to. Long cold winters with a lot of snow is ideal for transport reasons. Short and flourishing summers is the only time when construction can take place and therefore prefabrication is of great importance.

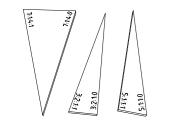
PREFABRICATION









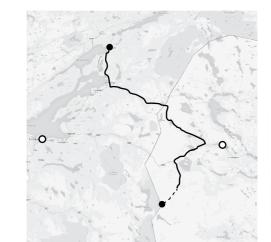


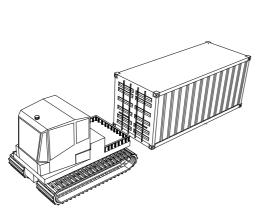




TRANSPORT

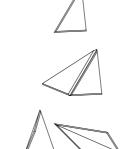






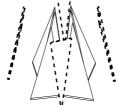
ASSEMBLY





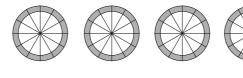









EXPANSION OF THE STATION

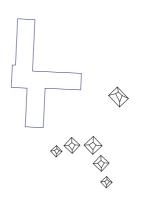


Year

Year 3




Year









lukas nordström

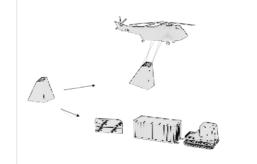
lukasn@student.chalmers.se


+46730813293



Year 4

FUTURE USE





OUTSIDE AND INSIDE


The building are shelters in the mountains and the materialization of the building is a contrast where the facade made of steel sheets covered by a metal mesh harmonize with harsh nature. The inside of the building is covered with warm wood.


By the use of small volumes, both inside and outside spaces are created naturally. The local clusters creates semi private spaces outside the building for relaxing after a long day in the mountains.



















lukas nordström lukasn@student.chalmers.se

